

Institute for Public Policy and Social Research State of the State Survey



STATE of the STATE Survey

State of the State Survey Winter-Spring 2010

Michigan in Early 2010: Confidence in the Economy Improves, But Confidence in Leadership Worsens

STATE of the STATE Survey

State of the State Survey Winter-Spring 2010

Charles L. Ballard Professor, Department of Economics Director, State of the State Survey

Institute for Public Policy and Social Research ballard@msu.edu 517-353-2961

STATE of the STATE Survey

Advancing Knowledge. Transforming Lives.

MICHIGAN STATE

UNIVERSITY

About SOSS Wave 55 Winter-Spring 2010

1969 Interviews Completed February 3, 2010 – April 30, 2010 Margin of Error: ±2.2%

STATE of the STATE Survey

Survey Demographics

47.5% Male 52.5% Female

82.9% White 12.6% African-American

31.2% Democrat 23.8% Republican



STATE of the STATE Survey

Consumer Confidence





STATE of the STATE Survey

Consumer confidence appears to be stable, and even improving

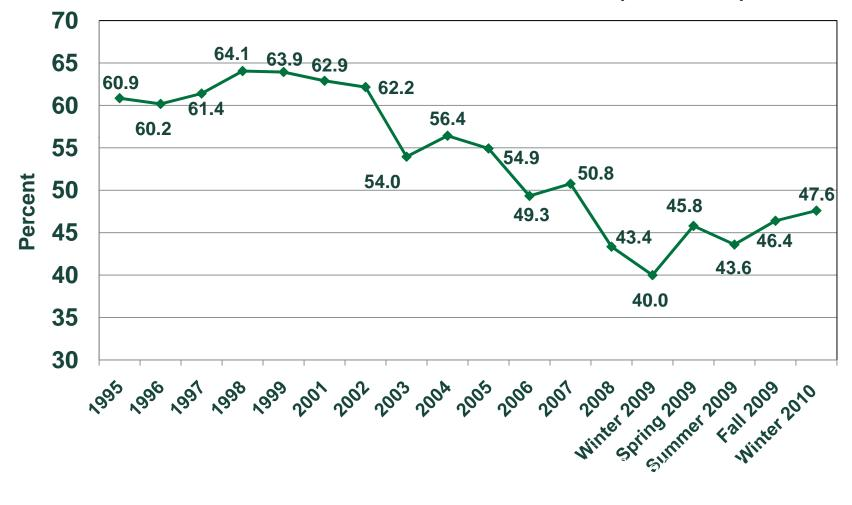


STATE of the STATE Survey

Michigan Residents' Assessments of Their Current Financial Situation (Winter-Spring 2010)

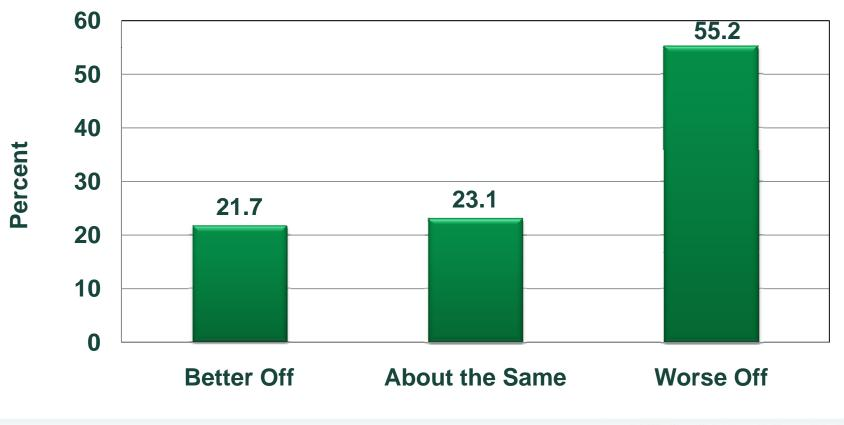


Percent of Michigan Residents Who Rate Their Current Financial Situation As "Excellent" or "Good" (1995-2010)



STATE of the STATE Survey

Michigan Residents' Beliefs About Whether They Are Better Off or Worse Off Than One Year Ago (Winter-Spring 2010)

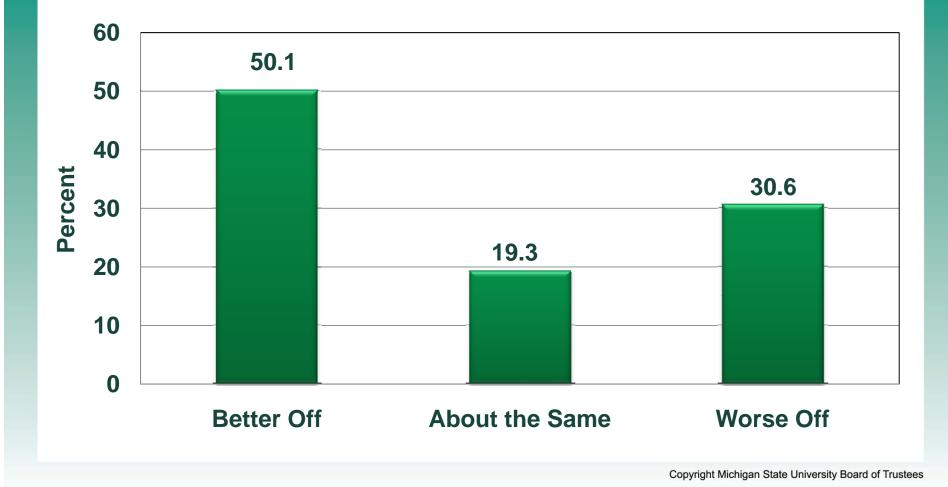


Michigan Residents' Beliefs About Whether They Are Better Off or Worse Off Than One Year Ago (1995-2010)



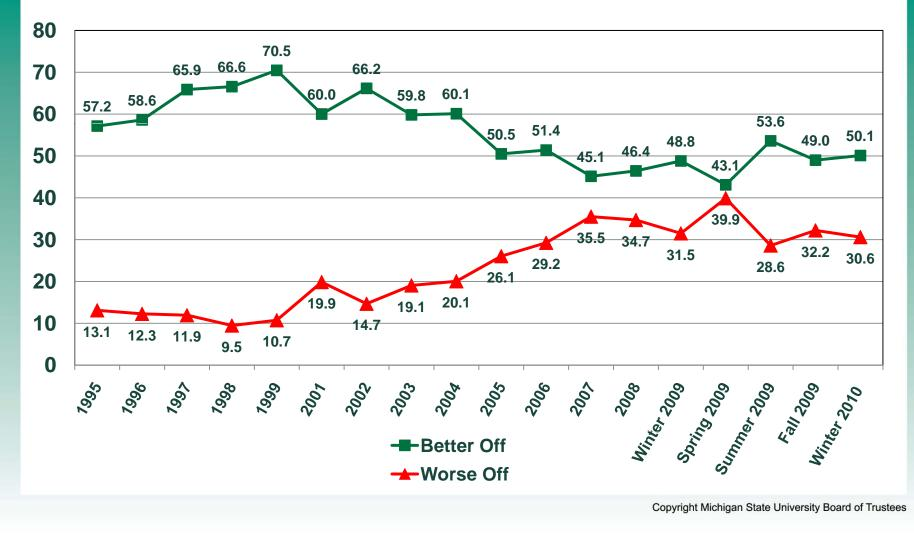
STATE of the STATE Survey

Michigan Residents' Beliefs About Whether They Will Be Better Off One Year From Now (Winter-Spring 2010)



STATE of the STATE Survey

Michigan Residents' Beliefs About Whether They Will Be Better Off One Year From Now, (1995-2010)





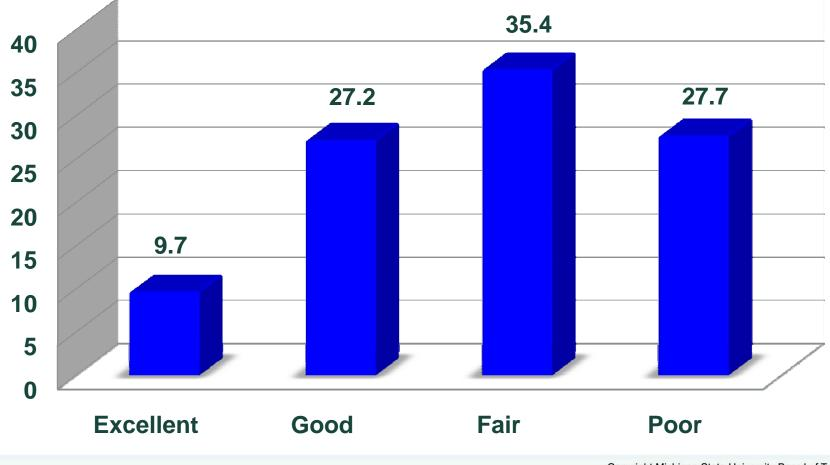
STATE of the STATE Survey

Leadership Confidence



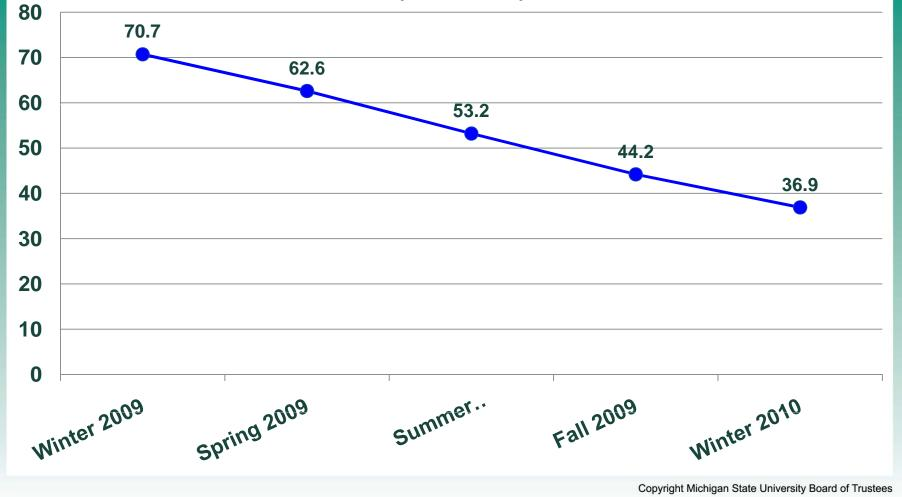
STATE of the STATE Survey

Michigan Residents' Ratings of President Obama's Performance (Winter-Spring 2010)

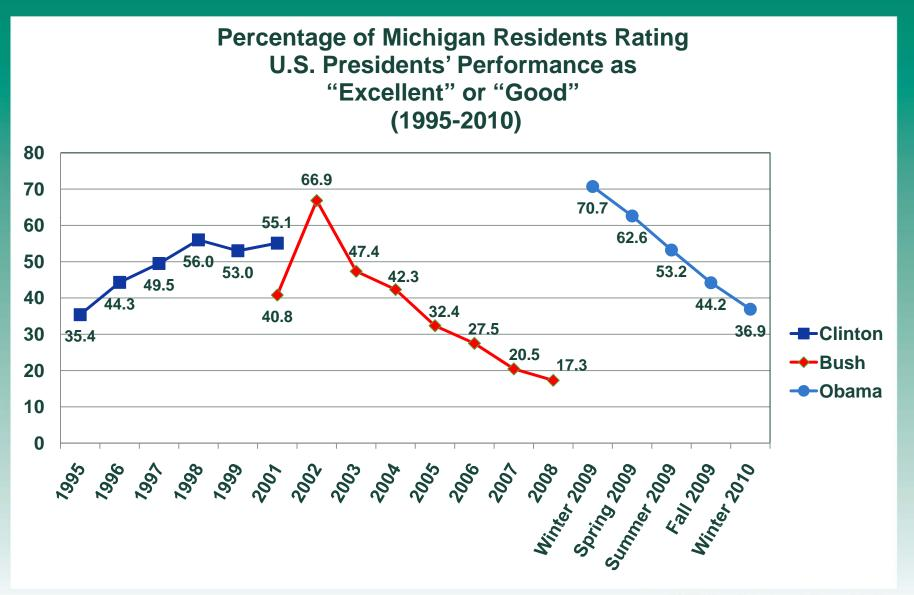


STATE of the STATE Survey

Percentage of Michigan Residents Rating President Obama's Performance as "Excellent" or "Good" (2009-2010)



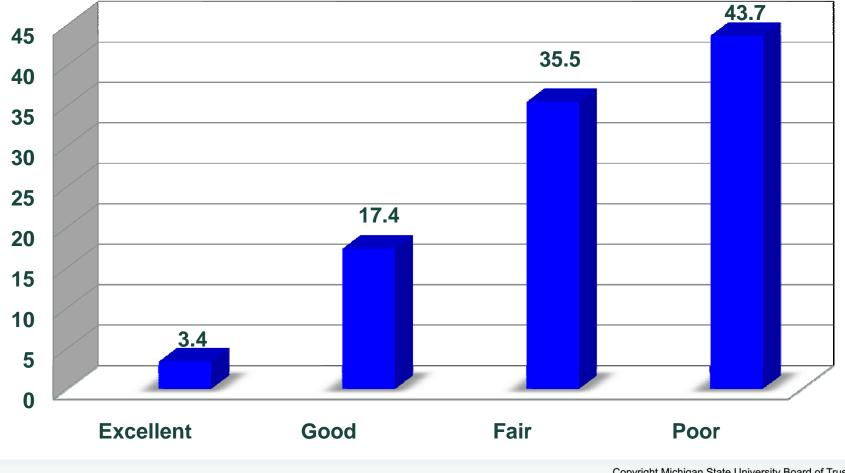
STATE of the STATE Survey



Advancing Knowledge. MICHIGAN STATE UNIVERSITY Transforming Lives.

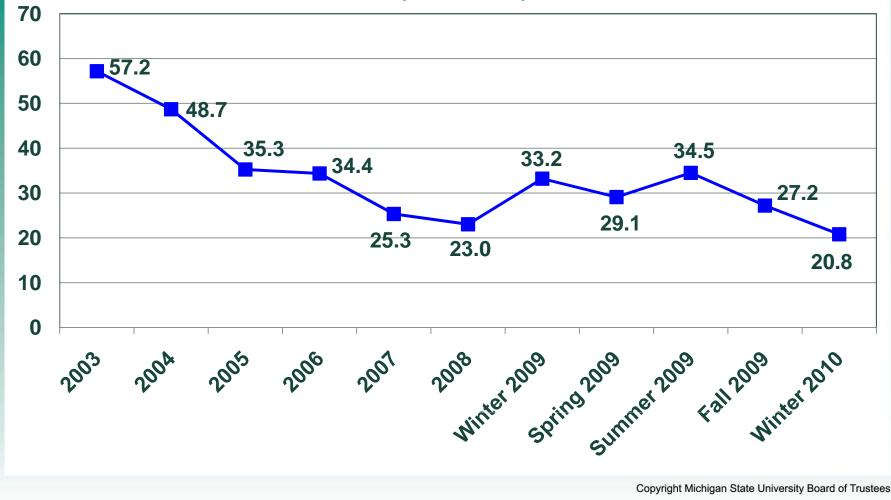
STATE of the STATE Survey

Michigan Residents' Ratings of Governor Granholm's Performance (Winter-Spring 2010)



STATE of the STATE Survey

Percentage of Michigan Residents Rating Governor Granholm's Performance as "Excellent" or "Good" (2003-2010)





STATE of the STATE Survey

Most Important Problems: Jobs and the Economy Dominate Everything Else



Most Important Problems Facing the Governor and the Legislature (Winter-Spring 2010)

Jobs / Unemployment / Work / Wages	56.7%
Economic Growth / Stimulating the Economy	12.9
School Funding / School Finances	7.3
Education Quality / Education Standards	6.4
Health Care / Health Insurance	4.3
Michigan Budget	3.2
Taxes / Reduce Taxes	1.3
Environment	0.7
Road Repair / Bridge Repair	0.5
Reduce Size of Government	0.5
Moral Issues / Abortion / Family Values	0.4
Foreclosures / Housing / Property Values	0.3
Crime / Drugs / Violence	0.3
Poverty / Homelessness / Social Programs	0.3
Welfare Reform	0.1
Diversity / Race Relations	0.1
Foreign Policy	0.1
Regulation / Deregulation	0.1



STATE of the STATE Survey

Most Important Problems Facing Governor and Legislature, 2001-2010 (In Percent)

	<u>2001</u>	<u>2003</u>	<u>2005</u>	<u>2007</u>	<u>2009</u>	<u>2010</u>
Jobs / Unemployment	6.6	22.0	30.2	40.8	57.1	56.7
Economic Growth / Stimulating Economy	3.9	19.3	14.3	17.5	20.3	12.9
Education Quality / School Finances	41.7	27.5	20.7	11.4	7.1	13.7
Health Care / Health Insurance	7.4	7.0	9.4	4.3	4.4	4.4



STATE of the STATE Survey

Trust in Government



MICHIGAN STATE UNIVERSITY Tra

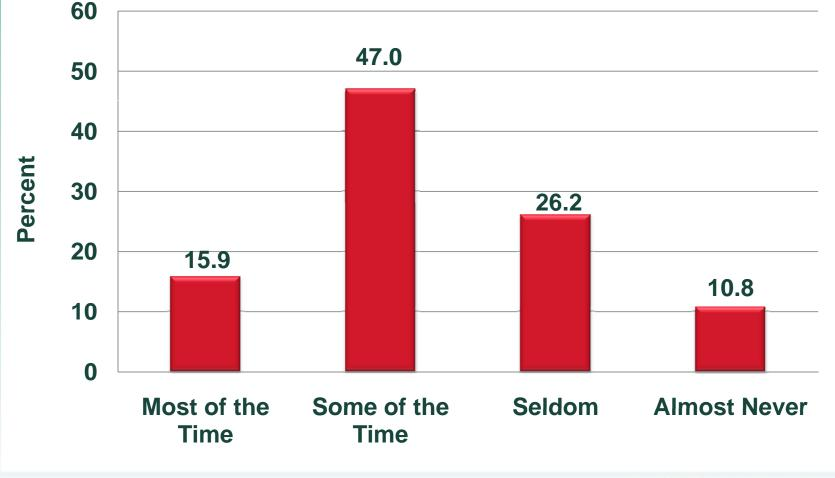
Advancing Knowledge. Transforming Lives.

STATE of the STATE Survey

Trust in the Government of the State of Michigan is at an all-time low.

STATE of the STATE Survey

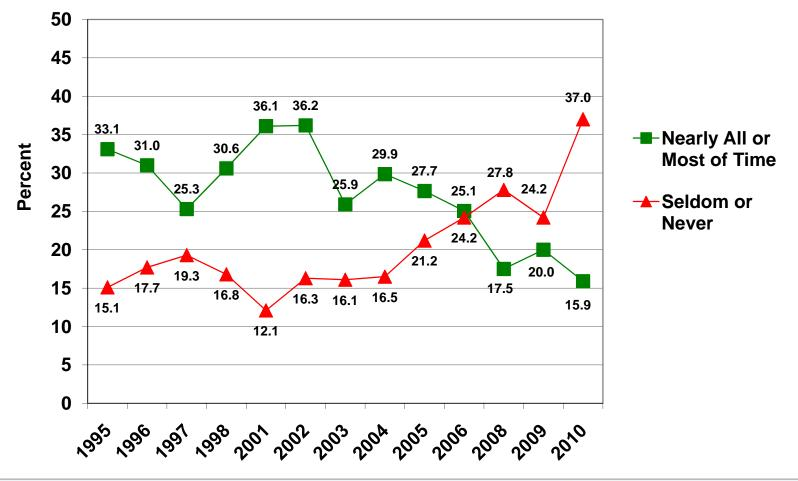
Michigan Residents' Opinions of How Often They Can Trust State Government, Winter-Spring 2010



MICHIGAN STATE
UNIVERSITYAdvancing Knowledge.
Transforming Lives.

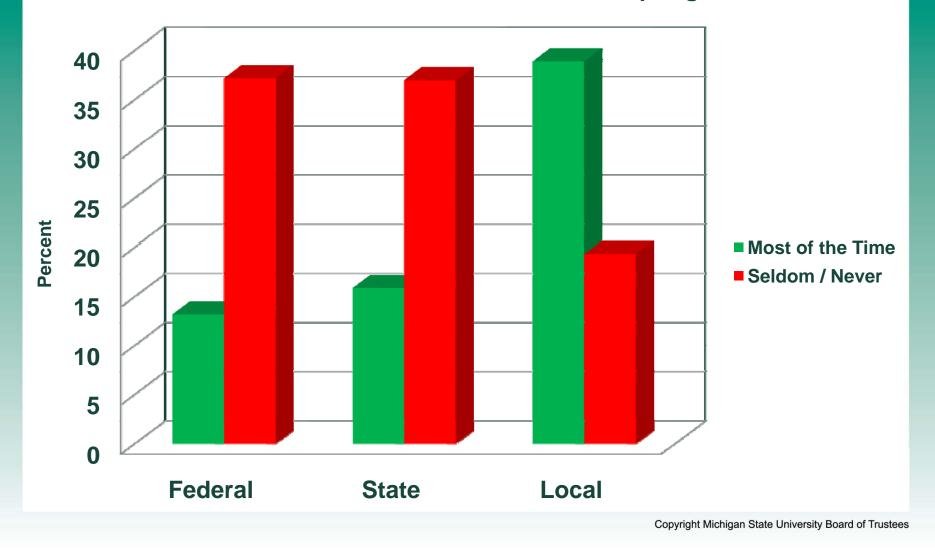
STATE of the STATE Survey

Michigan Residents' Opinions of How Often They Can Trust the State Government, 1995-2010



STATE of the STATE Survey

Michigan Residents' Opinions of How Often They Can Trust Different Levels of Government, Winter-Spring 2010





STATE of the STATE Survey

Behind the Discontent





STATE of the STATE Survey

•Unemployment remains high

- Two-term governor in last months of term
- •President's status remarkably high early in term; too high to continue
- Bruising political battles

Political Party Affiliation of Michigan Residents, 1995-2010

